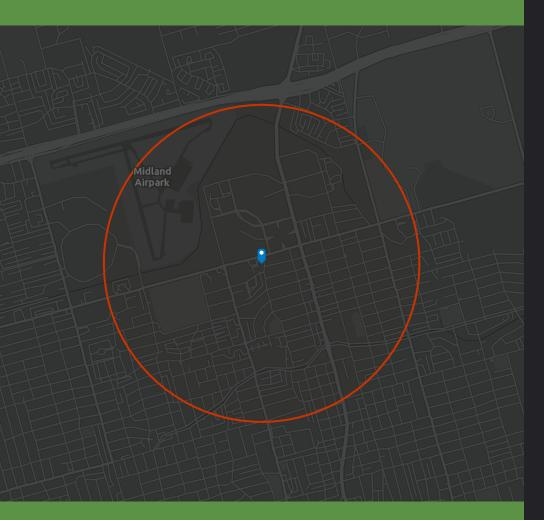
# **DEMOGRAPHIC PROFILE**

3201 N Pecos St, Midland, Texas, 79705

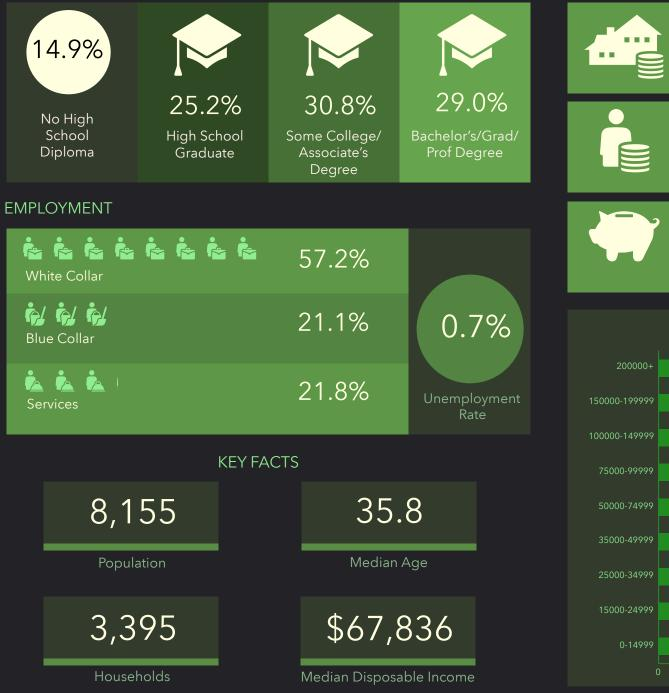




<u>Source</u>: This infographic contains data provided by Esri (2023, 2028).

© 2024 Esri

## **EDUCATION**



#### INCOME



\$80,322

\$44,213



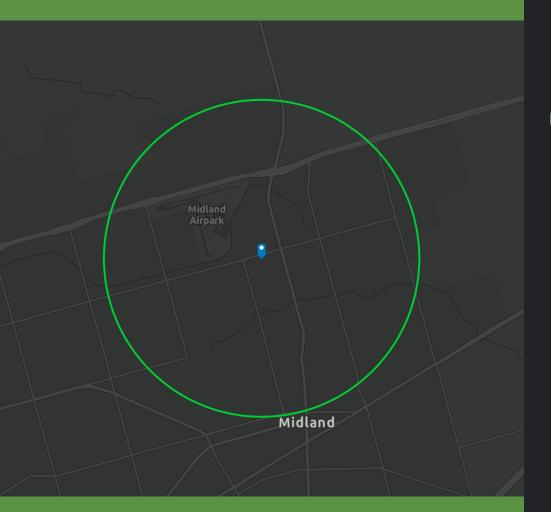
\$99,908

#### HOUSEHOLD INCOME (\$)

,							
,							
0	100	200	300	400	500	600	700

# **DEMOGRAPHIC PROFILE**

3201 N Pecos St, Midland, Texas, 79705

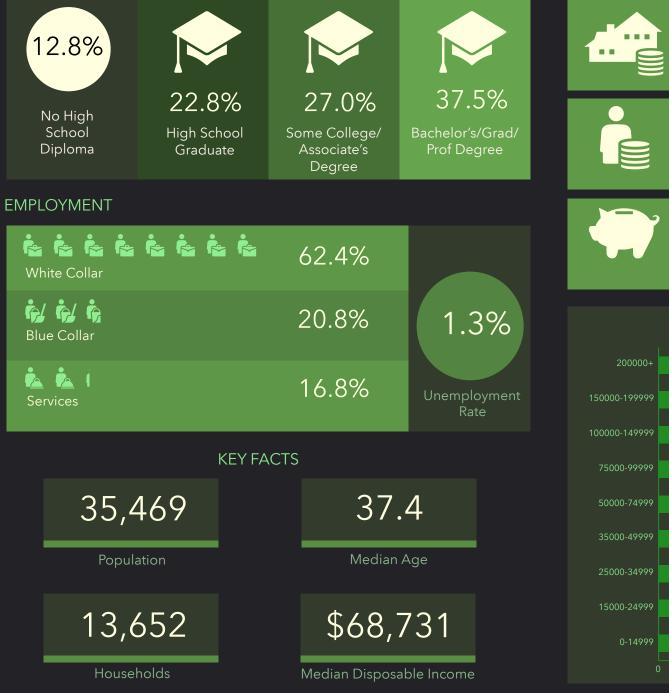




<u>Source</u>: This infographic contains data provided by Esri (2023, 2028).

© 2024 Esri

### **EDUCATION**



#### INCOME



\$81,851





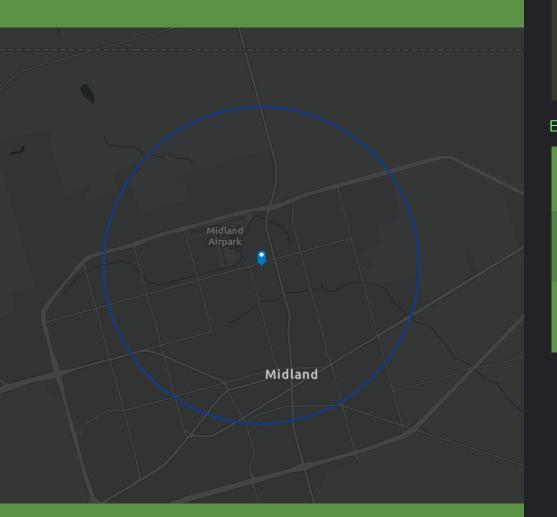
# \$181,105

#### HOUSEHOLD INCOME (\$)

0 400 800 1,200 1,600 2,000 2,400	0	400	800	1,200	1,600	2,000	2,400	

# **DEMOGRAPHIC PROFILE**

3201 N Pecos St, Midland, Texas, 79705

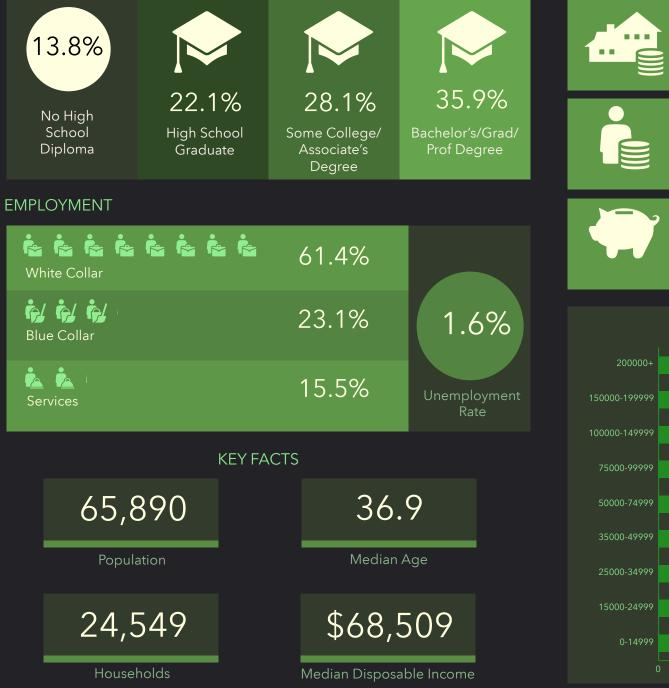




<u>Source</u>: This infographic contains data provided by Esri (2023, 2028).

© 2024 Esri

## **EDUCATION**



INCOME



\$81,580

\$42,102



\$172,609

#### HOUSEHOLD INCOME (\$)

,										
,										
С	00	1,000	1,500	2,000	2,500	3,000	3,500	4,000	4,500	5,000